

SQL AccountCOMMISSION CATALOGUE





COMMISSION CATALOGUE

Table of Content

Table of	Content	2
1. Sale	esman Commission	3
1.1	Calc Salesman Commission by Term	3
1.2	Calc Commission based on Profit Margin	4
1.3	Generate Commission base on QTY with Different Stock Group Different Commission Rat	e
1.4	Full Payment Full Commission	9
1.5 Rate	Calculate Commission with different Agent different Stock Group different Commission	



COMMISSION CATALOGUE

1. Salesman Commission

1.1 Calc Salesman Commission by Term

1.1.1 Project Information

ID	C00001
Introduction	Calculate commission by Term
Category	DIY Customization
Module Required	Salesman Commission Module
Price	RM 750
	* Price range are subject to change depending on cost and complexity of customization.

1.1.2 Salesman Commission Rate

Term	Commission Rate
< 30	5%
< 60	3%
< 90	2%
>90	0%

1.1.3 Sample Screen

Date				ection Report At 31/05/2018		16/05/1	
Testing Comp Inv Date	pany - Script () Pay Date	Inv No	Pay No	Name	Amount (RM)	Pa Age	ge 1 of Comi
NF.	NTE FAUNG	ray No N	Name	Allioune (Rin)	Age	Com	
15/05/2018	15/05/2018	IV-00099	OR-00056	AB ENTERPRISE SDN BHD	500.00	0	25.
15/05/2018	17/05/2018	IV-00099	OR-00059	AB ENTERPRISE SDN BHD	599.00	2	29.
				Total	1,099.00		54.
SY	SAIYOK	Œ					
16/04/2018	01/05/2018	IV-00101	OR-00058	ALPHA & BETA COMPUTER	80.00	15	4.
16/02/2017	10/05/2018	CS-00010	OR-00060	ALPHA & BETA COMPUTER	1,595.00	448	0.
16/03/2018	14/05/2018	IV-00100	OR-00061	ALPHA & BETA COMPUTER	800.00	59 ii	24.
25/02/2018	16/05/2018	IV-00004	OR-00062	ALPHA & BETA COMPUTER	500.00	80 🚻	10.
25/02/2018	16/05/2018	IV-00004	OR-00062	ALPHA & BETA COMPUTER Total	2,975.00	80 🚻	<u> </u>

(i)Age 15 < 30, thus calc 5% Comm

(ii) Age 59 < 60, thus Calc 3% Comm

(iii) Age 80 < 90, thus 2% of Comm



COMMISSION CATALOGUE

1.2 Calc Commission based on Profit Margin

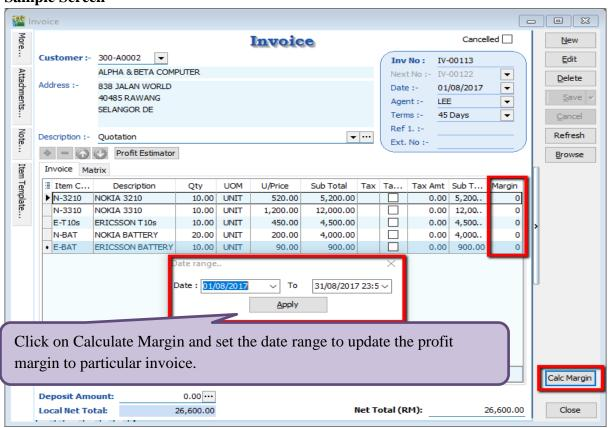
1.2.1 Project Information

ID	C00002
Introduction	Calculate commission based on Margin Profit
Category	DIY Customization
Module Required	S&P Module, Salesman Commission Module, DIY Field(Include in Pro Set), DIY Script
Price	RM 2300
	* Price range are subject to change depending on cost and complexity of customization.

1.2.2 Commission Rate

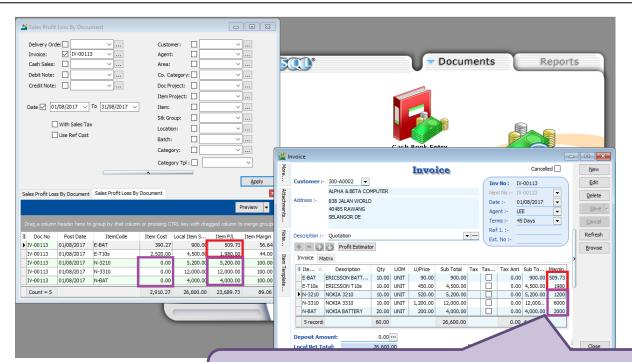
Term	Commission Rate
< 30	5%
< 60	3%
< 90	2%
>90	0.5%

1.2.3 Sample Screen

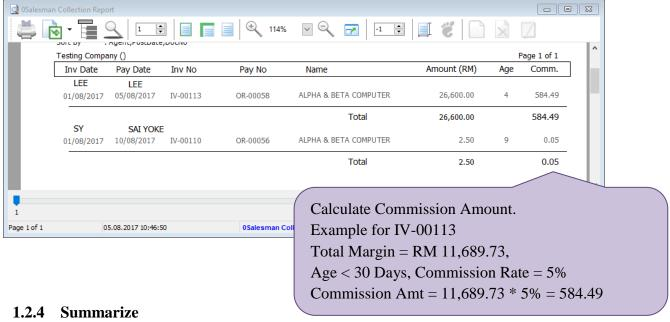




COMMISSION CATALOGUE



System will capture Item P/L and update to Sales Invoice. System will capture Fix Cost from Maintain Stock Item whenever item cost is 0.



- Calculate Commission Amount by Margin Profit, when item cost is 0, system will capture Item Ref Cost
- Age = Payment Date IV Document Date
- Different Age will determine different % of Commission Rate.



COMMISSION CATALOGUE

1.3 Generate Commission base on QTY with Different Stock Group Different Commission Rate

1.3.1 Project Information

ID	C00003
Introduction	Commission calculated based on Qty with Different Stock Group Different Commission Rate
Category	DIY Customization
Module Required	Salesman Commission Module, DIY Field(Include in Pro Set), DIY Script Module
Price	RM 1,800 * Price range are subject to change depending on cost and complexity of customization.

1.3.2 Commission Rate

Stock Group Rate

Stock Group	Commission Rate
HP	10%
ACC	0.5%

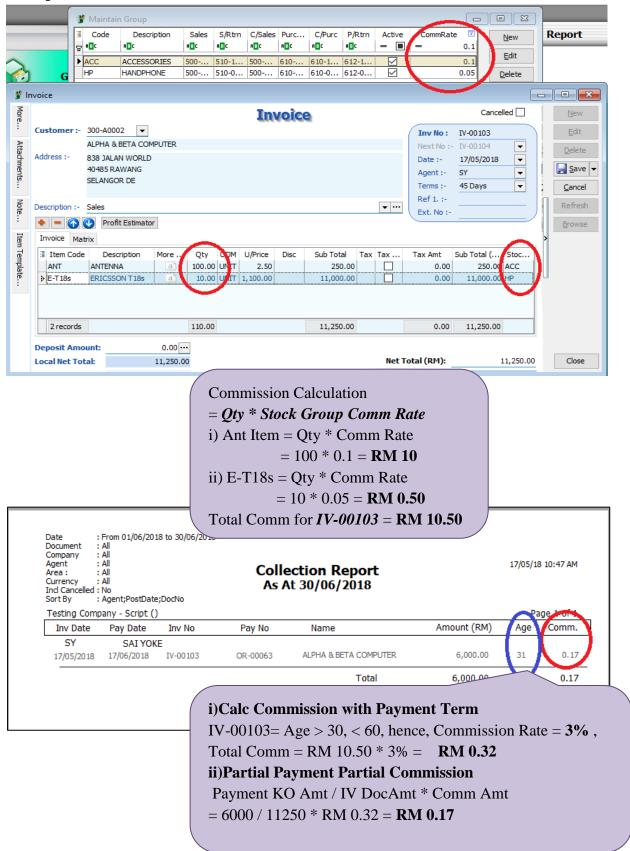
■ Term Rate

Term	Commission Rate
< 30	5%
< 60	3%
< 90	2%
>90	0%



COMMISSION CATALOGUE

1.3.3 Sample Screen





SQL AccountCOMMISSION CATALOGUE

1.3.4 Summarize

- Generate Commission in Customer Payment Listing Report
- Calc Commission base on Qty
- Different Stock Group different Commission Rate
- Different Term Day different Commission Rate
- Partial Payment Partial Commission



COMMISSION CATALOGUE

1.4 Full Payment Full Commission

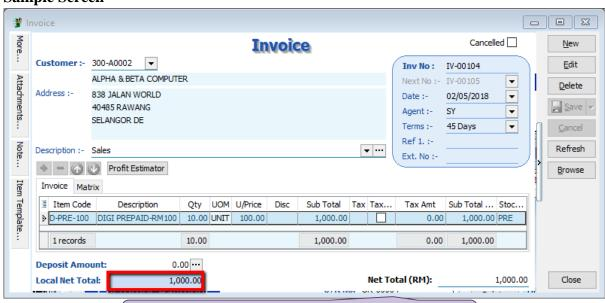
1.4.1 Project Information

ID	C00004
Introduction	Calculate Commission when IV was fully paid.
Category	DIY Customization
Module Required	Salesman Commission Module
Price	RM 1100
	* Price range are subject to change depending on cost and complexity of customization.

1.4.2 Commission Rate

Term	Commission Rate
< 30	5%
< 60	3%
< 90	2%
>90	0%

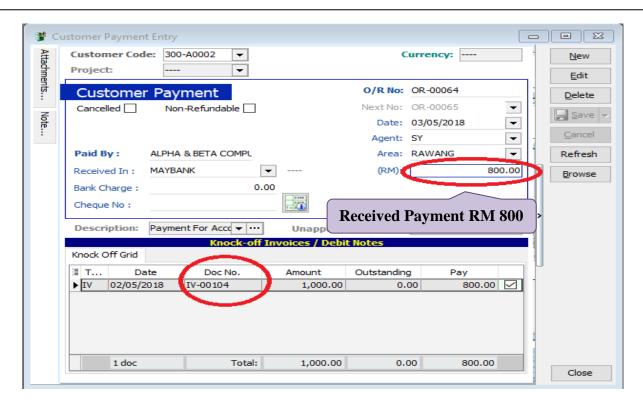
1.4.3 Sample Screen

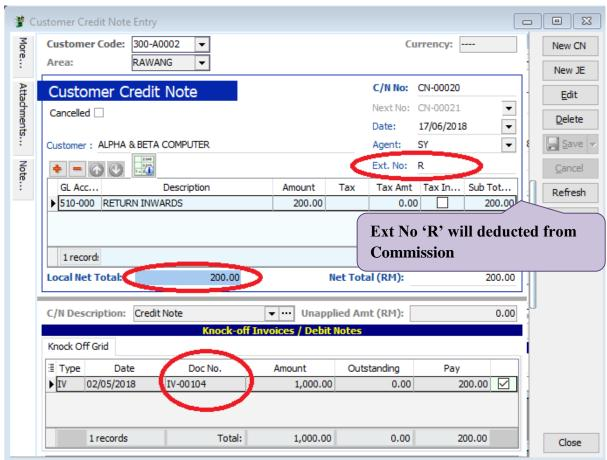


Use DocAmt to Calculate Commission Amount



COMMISSION CATALOGUE







COMMISSION CATALOGUE

Date From 01/05/2018 to 31/05/2018 Document SAI Company All Agent SAI Area : SAI Currency SAI Currency SAI Currency SAI Currency Say Sort By Sagent; PostDate; DocNo								
Testing Com	pany - Scrip	t ()					Pa	ge 1 of
Inv Date	Pay Date	Inv No	Pay No	Name	DocAmt	CN Amt	Age	Comm
NF	NIE F	AUNG						
				Total	0.00	0.00		0.0
SY	SAI	OKE						
16/04/2018	01/05/2018	IV-00101	OR-00058	ALPHA & BETA COMPUTER	80.00	0.00	16	4.0
02/05/2018	03/05/2018	IV-00104	OR-00064	ALPHA & BETA COMPUTER	1,000.00	200.00	2	40.0
16/02/2017	10/05/2018	CS-00010	OR-00060	ALPHA & BETA COMPUTER	1,595.00	0.00	449	0.0
					2,675.00	200.00		4.0

Calc Commission for IV-00104

- IV DocAmt CN (DocNoEx = R)
- = RM 1000- RM 200 = RM 800
- -When Age < 30, Commission Rate = 5 %, Comm Amt = RM 800 * 5% = RM 40

1.4.4 Summarize

- Generate Commission in Customer Payment Listing Report
- Full Payment Full Commission
- Calc Comm by *Term Day*
- Credit Note with Remark "R" in **DocnoEx** will deducted CN Amount

1.4.5 Disadvantage

Only able to Calc Commission when there was no outstanding for IV.
 Example:

IV-001 | 02/05/2018 | RM 1000

- * OR-002 | 03/05/2018 | RM 800
- * CN-003 | 25/06/2018 | RM 200

Scenario 1 : CN-0003 been knockoff before generate Commission Report on May 18

- Generate Commission Report for OR-002 will able to calculate Commission Amount.

Scenario 2 : CN-003 Yet KnockOff before Generate Commission Report on May 18

- Generate Commission Report for OR-002 Commission Amt will be 0 due to IV-001 still have outstanding.



COMMISSION CATALOGUE

1.5 Calculate Commission with different Agent different Stock Group different Commission Rate

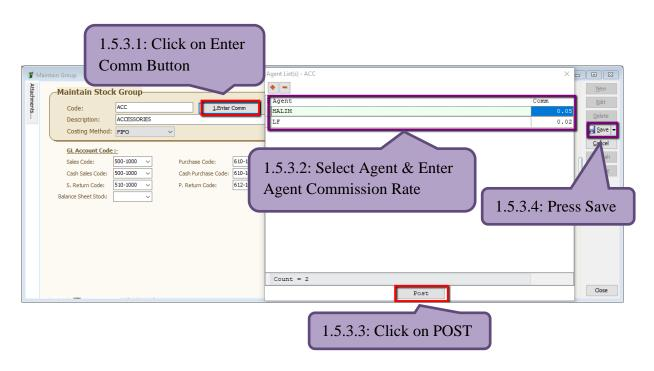
1.5.1 Project Information

ID	C00004
Introduction	Calculate Commission with different Agent Different Stock Group different Commission Rate
Category	DIY Customization
Module Required	Salesman Commission Module, DIY Field(Include in Pro Set), DIY Script Module
Price	RM 2800 * Price range are subject to change depending on cost and complexity of customization.

1.5.2 Commission Rate

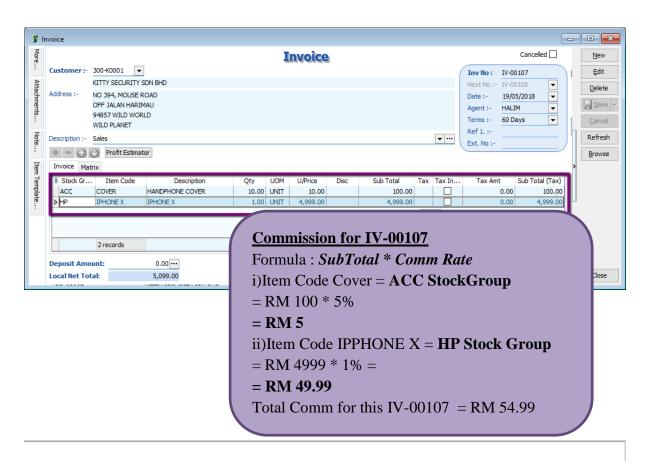
Stock Group	Agent	Comm Rate
ACC	HALIM	5%
ACC	LP	3%
HP	HALIM	1%
HP	LP	1%

1.5.3 Sample Screen





COMMISSION CATALOGUE



Date : From 01/05/2018 to 31/05/2018

: Agent;PostDate;DocNo

Document : All
Company : All
Agent : All
Area : : All
Currency : All

Sort By

Collection Report As At 31/05/2018 19/05/18 12:03 PM

Hello Pretty Sdn Bhd (123456-S) Page 1 of 1 Inv Date Pay Date Amount (RM) Comm. Inv No Pay No Name Age HALTM **ΗΔΙ ΤΜ ΒΤΝ ΔΗΜΔ**Ω 19/05/2018 KITTY SECURITY SDN BHD 5,099.00 19/05/2018 IV-00107 OR-00067 0 54.99 5,099.00 54.99 Total NF NIE FAUNG AB ENTERPRISE SDN BHD 500.00 0 0.00 15/05/2018 IV-00099 OR-00056 15/05/2018 15/05/2018 17/05/2018 IV-00099 OR-00059 AB ENTERPRISE SDN BHD 599.00 2 0.00 1,099.00 0.00 Total SY SAI YOKE 16/04/2018 01/05/2018 IV-00101 OR-00058 ALPHA & BETA COMPUTER 80.00 15 0.00 OR-00064 ALPHA & BETA COMPUTER 800.00 1 0.00 03/05/2018 02/05/2018 IV-00104 10/05/2018 CS-00010 OR-00060 ALPHA & BETA COMPUTER 1,595.00 448 0.00 16/02/2017 ALPHA & BETA COMPUTER 59 14/05/2018 OR-00061 800.00 0.00 16/03/2018 TV-00100 16/05/2018 IV-00004 OR-00062 ALPHA & BETA COMPUTER 500.00 80 0.00 25/02/2018 Total 3,775.00 0.00

13 | Page



SQL AccountCOMMISSION CATALOGUE

1.5.4 Summarize

- Generate Commission in Customer Payment Listing Report
- Different Stock Group different Commission Rate
- Different Agent Different Commission Rate
- Partial Payment Partial Commission

Stay tune for more update ~